
Bee Card ACTIVITY



## Shopping List





Card & Envelope



Sharpie

Felt Tips

(1.

3.

Fold the card in half and make yellow finger prints.

When they're dry, use a black felt tip pen to add stripes and wings etc. 2.


Add any other optional flowers with paint or felt tips.

#### Add your message!





Butterfly Card ACTIVITY



### Shopping List









Card & Envelope

Paints Scissors

Sharpie



Coloured Paper



Choose one or multiple colours and cover the whole hand in paint.



Print one of each hand onto paper and allow it to dry.

Cut out hands and a 'body' shape for the butterfly then stick onto paper and 3. add an optional poem!





Flower Card ACTIVITY



# Shopping List







Card & Envelope

Paints Scissors

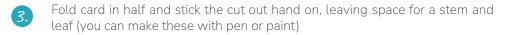


Sharpie

Felt Tips







#### Add your stem, leaf and message and you're done!





